Unlocking the hidden potential of open WASH data

Hosted by WASHWeb & openwashdata

August 29th, 2024 - Stockholm World Water Week

- washweb

Welcome!

Thank you for joining today's session -

Our objective:

Discuss public, private and civil-society challenges around the use of data as a starting point to facilitate a brainstorm of collective solutions

















Agenda

01	openwashdata	Workflows and education
02	WASHWeb	Introduction and session facilitation
03	7 pitches	Challenges connected to open WASH data
04	Everyone	Group discussion
05	Reporting back	Plenary reflection
06	WASHWeb	Closing





openwashdata

a community effort to bring open data practices to the WASH sector

news



Elizabeth Tilley

August 29, 2024



openwashdata community



openwashdata community

Vision

An active global community that applies FAIR principles (Wilkinson et al. 2016) to data generated in the greater water, sanitation, and hygiene sector.

Mission

Empower WASH professionals to engage with tools and workflows for open data and code.



openwashdata academy



data.

data science for openwashdata 001

- free, live, online, 10-week programme
- 200 registrations
- 100 show-ups
- 20 graduates Check out final reports: openwashdata.org/pages/academy/graduates/
- next iteration: September/October 2024, sign-up: https://forms.gle/MP5rNYZagBdfG2ZRA

<u>ds4owd-001.github.io/website/</u>

Course Overview

Thank you for your interest in this course. Your course instructors: Lars Schöbitz & Mian Zhong & Sophia Skorik are looking forward to meet you.

We will meet on Zoom for 10 modules over 17 weeks (see Course Calendar below) at the following times:

- Start: 31st October 2023 2 pm to 4:30 pm CET
- End: 20th February 2024 2 pm to 4:30 pm CET

We will use Posit Cloud infrastructure, so you do not need to install any

openwashdata.org/pages/gallery/slides/



openwashdata data stewardship network

- establishing data stewardship network from September 2024
- Iniversity of KwaZulu-Natal WASH R&D Centre
- BASEflow Malawi
- SOIL Haiti
- funded proposal: openwashdata.org/pages/gallery/proposal-02/



Thanks

This project was supported by the <u>Open Research Data Program</u> of the <u>ETH Board</u>.

The slides were created via revealjs and Quarto:

https://quarto.org/docs/presentations/revealjs/

You can view source code of slides on GitHub

Or you can download slides in PDF format

This material is licensed under <u>Creative Commons Attribution</u> <u>Share Alike 4.0 International</u>.



References

Wilkinson, Mark D., Michel Dumontier, IJsbrand Jan Aalbersberg, Gabrielle Appleton, Myles Axton, Arie Baak, Niklas Blomberg, et al. 2016. "The FAIR Guiding Principles for Scientific Data Management and Stewardship." *Scientific Data* 3 (1). https://doi.org/10.1038/sdata.2016.18.



Introduction to WASHWeb

- Dynamic, bottom-up initiative
- Community at the intersection of data & WASH
- Hosted 2 successful webinars with >500 registrants







Our vision







Who are we?



Nicolas Dickinson WASHWeb Lead



Merel Laauwen
WASHWeb Coordinator





Stay in touch!








Session structure and facilitation

- 7 concrete challenges are pitched
 - Note your down your ideas (1 idea per card): question, experience, etc.
 - Decide which group to join
- This session is an opportunity for peer exchange and brainstorming. What do you want to know or achieve with open data?
- Exchange notes and discuss collective solutions in each group
- Plenary reflections and Q&A








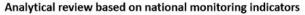
Defining impactful global indicators and aligning to accelerate progress

Harmonization: setting the scope (frameworks and indicators)

- Transition from MDGs to SDGs
- Defining core sets of indicators for monitoring...
 - Gender in WASH
 - Climate resilient WASH
 - Strength of WASH systems
 - https://tinyurl.com/crwashcontributions
 - washmonitoring@who.int
- Steps towards post-SDGs
- Defining Means of Implementation (MoI) indicators















Creating a sector "wiki" for water asset inventory

MWAMIS: the **most comprehensive** database – 120,000 water points & 285,635 sanitation facilities


Stakeholder engagement **key to updating** database (mostly NGOs)

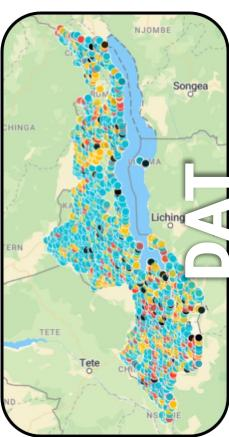
Low resource Government sees data as financial good <u>first</u>;

Bad experiences of **imposed "data ideals"** from Global North

Challenge: with 6 months, how do I trigger an open data culture within the Government?







Overcoming capacity constraints in open data practices

High Turnover

- Incomplete data sets
- Data goes with them

Too much with too little

- Busy doing the work
- Limited time to publish I

legacy data

- Data from 50 years
- Different formats
- Different platforms



Lack of skills

- Data management
- Incorrect data storage
- Generation of reports



Ownership

- Who owns the data
- IP



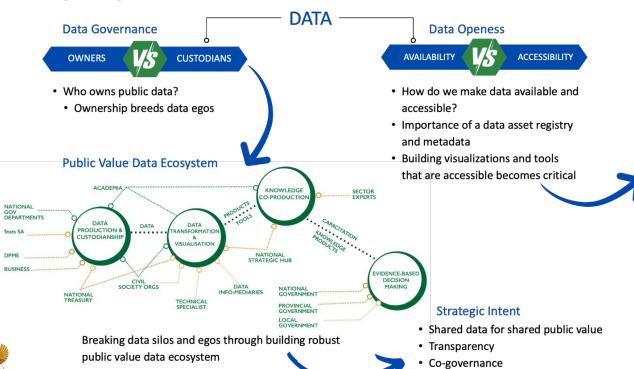






Data ownership and public sector data sharing Whose data is it

Whose data is it anyway?











Knowledge co-creation



Coordinating WASH data and ensuring accessibility for underserved communities in high income settings

Scene Setting:

- Fragmented data (with many gaps)
- Difficult to use and access
- No clear picture of the problem

Responses:

- Coordination
- Access to data
- Clear policy to protect from extractive data

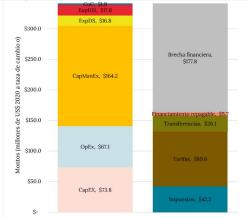




Increasing trust in open data for investment decisions

- Different, conflicting, data about financial flows with lack of trust in data that are not one's own
- Example: WASH sector finance strategy in Honduras
 - Open, on-request and estimated data on financial flows from different databases and institutions
 - Taken together, obvious some can never be true
- Tension between: 1) finding the 'best' or perfect data, 2) having data that are credible enough to developing strategies







Balancing client privacy with donor data expectations

How can we optimize data collection and sharing in a way that is as **non-invasive** and **respectful** as possible?

- Make better use of independently verifiable data (such as mobile payments)
- Limit questions to those that are essential



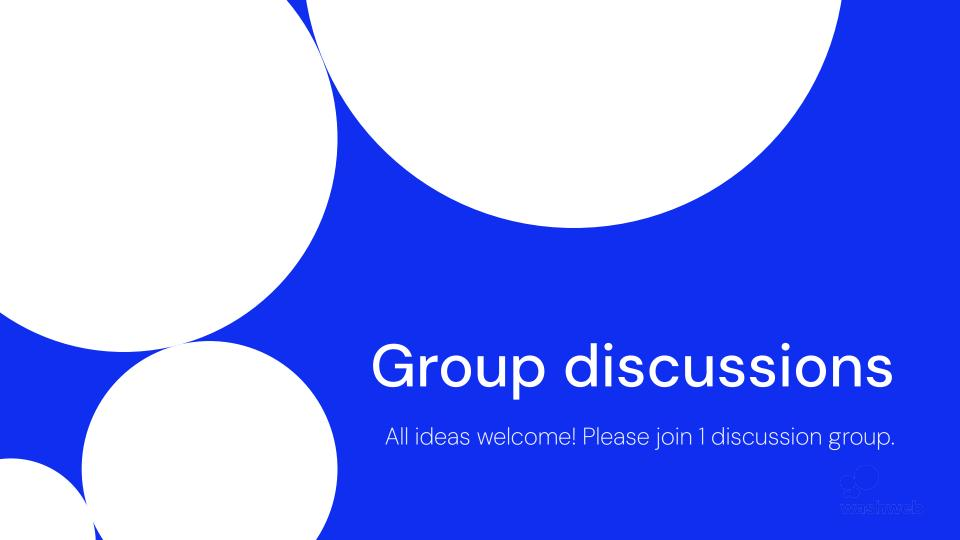


Discussion facilitation

- All ideas welcome!
- Please join a open WASH data challenge discussion to share your questions and experiences
 - 1 facilitator per table
 - 1 chart writer
- Choose a discussion, when full, please join another discussion









Let's stay in touch!







